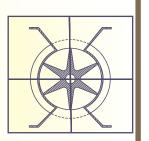

# PREMIUM ROTARY VALVES

- UNIFORM FLOW
- REGULATED OUTPUT
- S. S. CONSTRUCTION
- FOUR / SIX / EIGHT VANES
- STANDARD CONSTRUCTION
- HEAVY DUTY CONSTRUCTION
- ROTA FEEDER TYPE
- ROTARY FEEDER
- LARGEFABRICATED
- SPECIALTYPE/SIZE
- ROTARY AIRLOCK VALVES
- ROUND / SQUARE FLANGE



## HEAVY DUTY CONSTRUCTION









## PREMIUM ROTARY VALVES

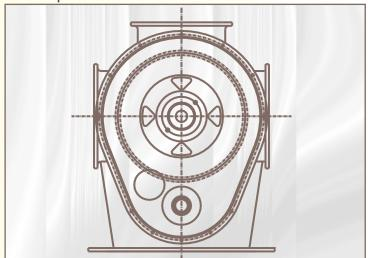
This is the simplest form of vane feeder, SPECIAL FEATURES OF 'PREMIUM' which consist of a rotating pocketed rotor ROTARY VALVES operating in a housing so that pockets receive material from one opening in the (1) Body of close grained cast iron housing and deliver it through another. The Fabricated from M.S. Am control of material flow is obtained by regulating the speed of the rotor.

The type of valve offered by us as (2) Rotor of standard is recommended for handling fine, pulverised of granular materials, small enough in size and sufficiently friable so that lumps will not jam between the close fitting (3) Rotor vane edges machined and fitted radial vanes and the housing. Material enters the housing from above and as the rotor revolves, each pocket discharges as it the opening Clearance between the vanes and the housing is kept such that it prevents free passage of air between inlet and outlet sides of the feeder.

LARGE SIZE, FABRICATED PREMIUM ROTARY VALVE having CURVED(ARC) SHAPE VANES with **SCRAPING** the SCRAPER CUTTER , had GEAR mechanism operating with CAM SO SCRAPPING the INNER CURVED after PORTION, automatically it will retreat so it does not get stuck with VANES of Valve reenters the POCKET in predetermine time period to CLEAN the INNER SIDE designed , manufactured and supplied to D.C.W. Dhrangadhra for SODA ASH PLANT for DETERGENT application.

Side opening valves also available.

- Amply to provide adequate proportioned strength and rigidity.
- M. S. With shaftends machined accurately and mounted on anti-friction bearings.
- with Special fibre lining to provide close fit between housing and rotor.
- in the bottom. (4) Rotor speed regulated to give rated output considering the system efficiency.
  - (5) S.S. Construction can be offered on request.



#### **TECHNICAL SPECIFICATIONS**

MODEL	POWER HP	Dia. Of the Body (I.D. In mm)	OVER - ALL DIMENSIONS IN MM OPENING SIZE			Capacity
			Length	Breadth	Height	Tonnes/Hr. 0.6 B/D
PRV - 0	1/2	105	120	75	250	0.6
PRV - 00	1/2	150	160	115	325	2
PRV - 1	1/2	210	200	150	400	5
PRV - 2	1	265	250	175	450	10
PRV - 3	1	315	300	195	500	18
PRV - 4	1.5	400	400	270	550	38
PRV - 5	1.5	450	450	300	600	57
PRV - 6	2.0	500	625	315	670	80

Specification & design are subject to change without notice for any additional improvement

#### Note:

- (1) The capacities given above are based on Cattle Feed having density 0.6 gm/cc and will vary depending upon actual material
- (2) The specifications given above are subject to change without prior notice due to improvements in design made from time to time.
- Tailor made equipment can also be offered.
- (4) higher capacity Rotary valve also can be offered.

### Designed, Manufactured & Supplied by:

Plot No. 2009, Phase-IV, GIDC Industrial Estate, Vatva, Ahmedabad - 382 445. INDIA

Phone: (079) 25894693, 25832541 Fax: (079) 25830965

E-mail: exports@premiumpulverisers.com, premiumpulman@gmail.com

Visit us: www.premiumpulverisers.com/www.premiumpulman.com

PROFESSIONALS IN SIZE REDUCTION TECHNOLOGY

